

Degree Programmes held in English without admission exam.

HOW TO APPLY





This is the online portal of the University of Pisa to apply to the Master's Degree Programmes held in English without the admission exam.



At this link, the list of Master's Degree Programmes held in English:

https://www.unipi.it/mastersdegree-in-english



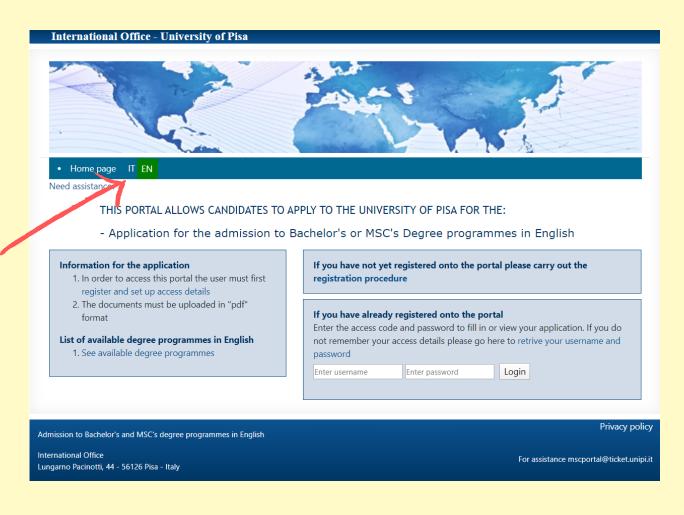
Link to the application portal:

https://applymscenglish.unipi.it



HOMEPAGE

(the portal is available in Italian and in English)

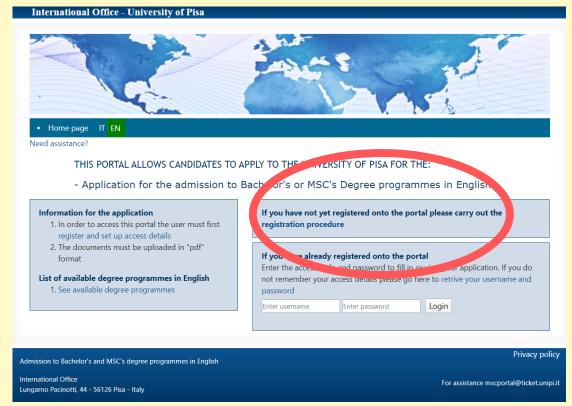




Registration Procedure

You have to register and create a personal account.

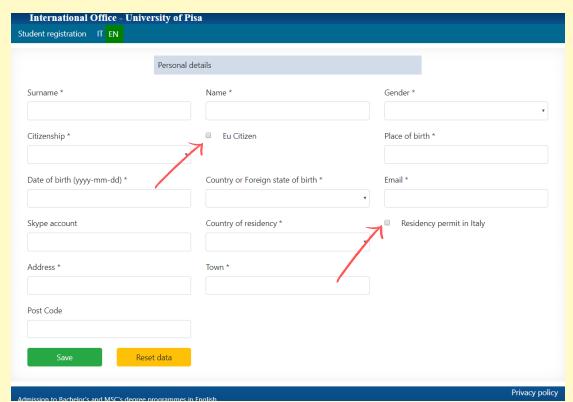
Click on "Registration Procedure".



Fill in the form with your personal information.

If you are a European student, tick the box.

If you are a non-EU student but you already have a valid residency permit for Italy, tick the box.





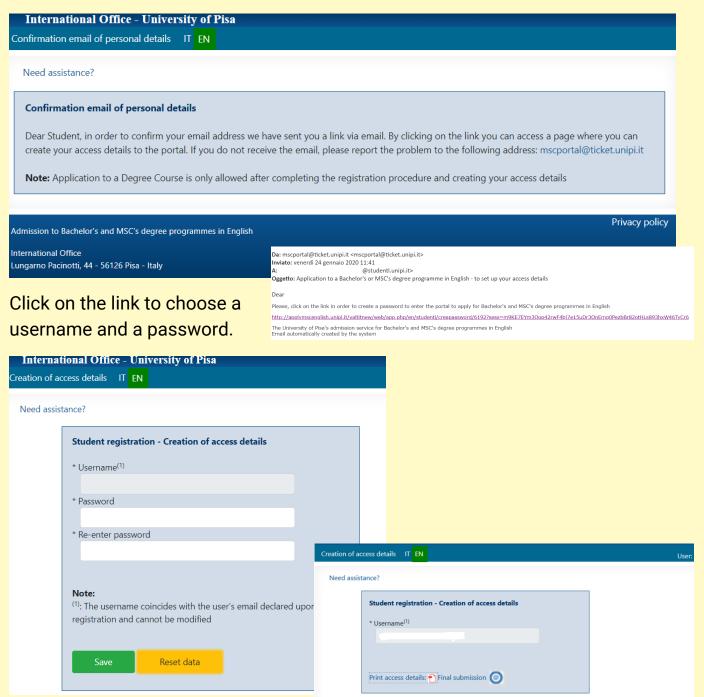






The system will then send you a confirmation email. Please follow the instructions in that email to activate your account.





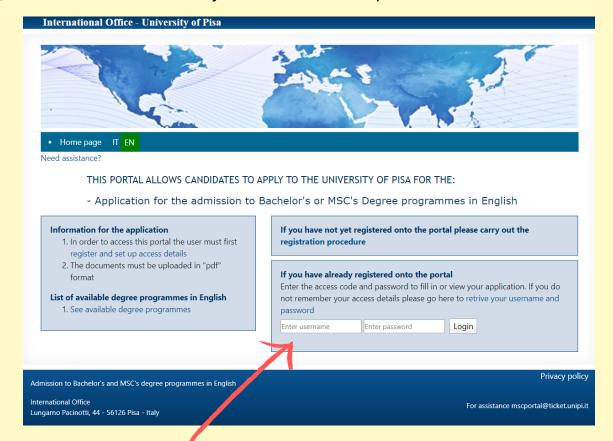
Password successfully created Access the portal

Save your Username and Password – we suggest you to print or save your access details.

Admission to Bachelor's and MSC's degree programmes in English - Email access details	
In order to access the site: https://applymscenglish.unipi.it/valtitnew/web/app.php/en/studenti The access details are	
Username:	@studenti.unipi.it
Password:	
Date: 2020-02-04	

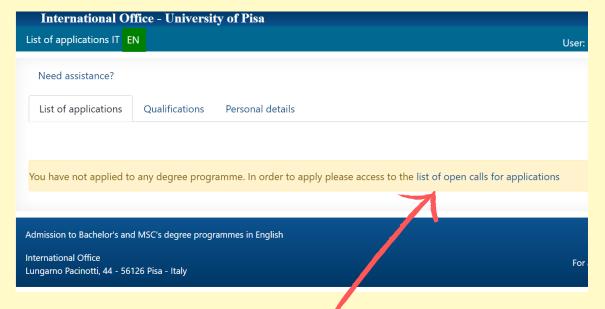
Log-in on the Portal

Insert your username and password



On your personal account you can find:

- The list of applications submitted (you can apply to more than one programme if you meet the academic requirements)
- Your personal qualifications
- Your personal details

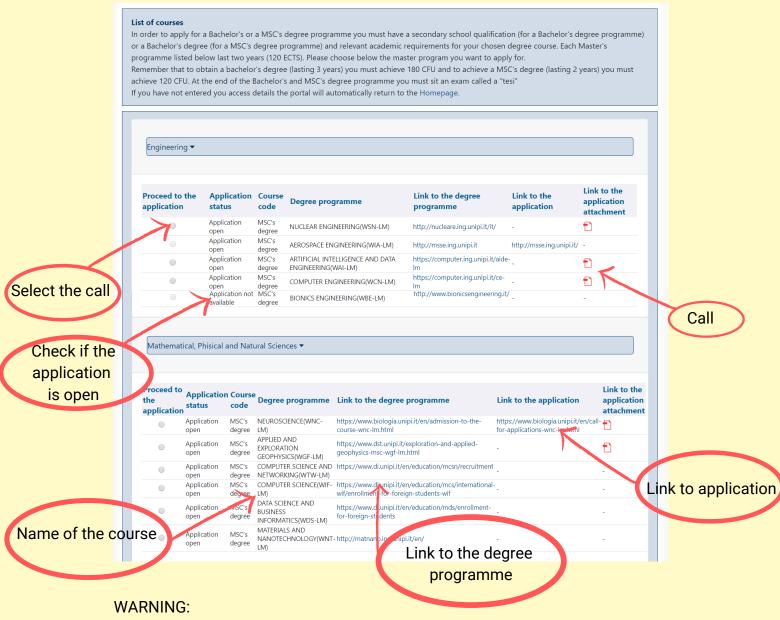






Choose the Master's Degree Programme you prefer

You can check the list of open calls





Please be aware of application deadlines – there are two different deadlines for:

-EU students, or non-EU students with a residency permit

-Non-EU students requesting a visa.



IF THE CALL IS CLOSED THIS MESSAGE WILL APPEAR

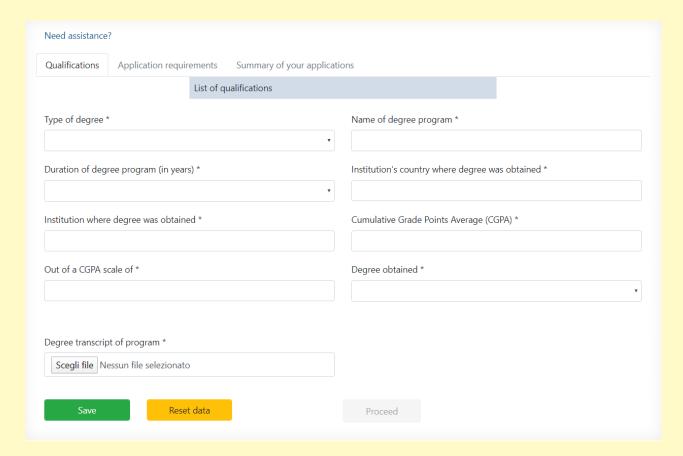
IF THE CALL IS OPEN THIS MESSAGE WILL APPEAR – Click on "Proceed"



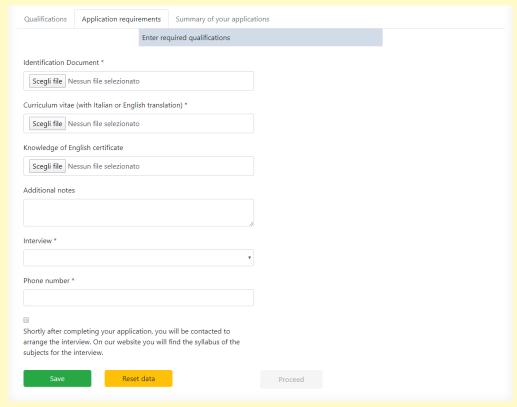
Upload your qualifications and the required documents

- Qualification (Degree title and info)
- Upload files (diploma, transcript, declaration of value) in pdf format.



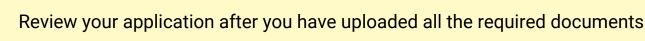


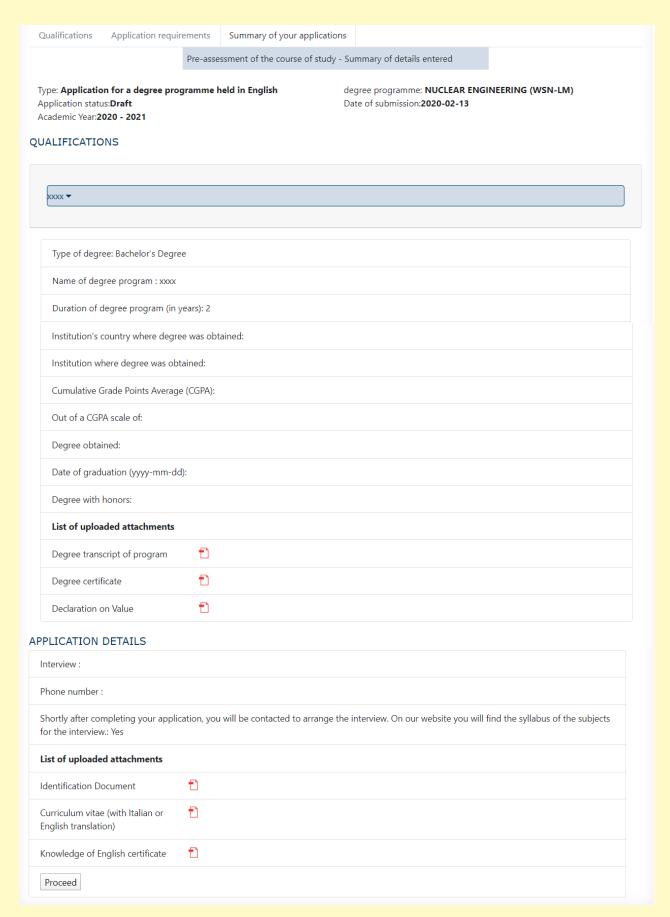
- Upload the required documents, "Save" and "Proceed".



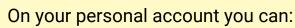






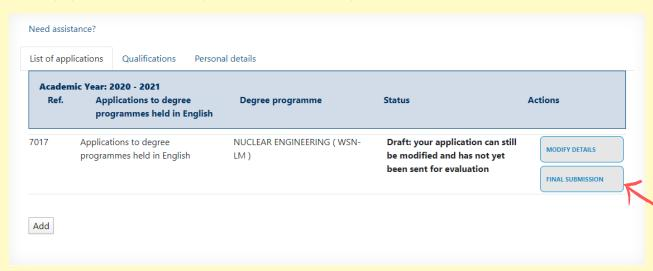






- Review your application;
- "Add" other applications;
- "Modify Details".

Finally, you can submit your application by clicking on "Final Submission".



After your application has been submitted, you can recall it by selecting "View Details" or delete it by selecting "Delete your Application".





If your application receives a positive evaluation, the Evaluation Committee of the program you applied for will send you an official admission letter, which is required for the <u>preenrollment at the Italian Embassy</u> in your country (for non-EU students).

Please follow the next steps:

- <u>pre-enrolment procedure</u>
- enrollment at the University of Pisa





SEE YOU SOON IN PISA!

For technical assistance on the portal: mscportal@ticket.unipi.it

For info about calls, requirements, application, timetables, study plan: check the department's website and contact the department staff

For info about enrollment procedure and bureaucratic issues: international@unipi.it



If you have doubts, questions or issues about enrollment, University life, academic matters, life in Pisa, and if you want to be updated about our events, you can make use of the Buddy service.

You can:



- send an email to: meetyourbuddy@unipi.it to ask your questions or to book an appointment.



- follow us on Facebook https://www.facebook.com/Meetyourbuddyunipi-102160704474395/



- follow us on Instagram https://www.instagram.com/meetyourbuddy.unipi/

